


# SUMMER HOLIDAY HOMEWORK: 2025-26 Class: Preschool I

## **Little Hands, Big Dreams: All About Me**

Add your magic touch and colour the picture.



### \* My Dream Bag Adventure! \*

Dear Parents and Little Dreamers,

Get ready for a magical journey! Today, we are creating a "Dream Bag" filled with three of your child's favorite things.

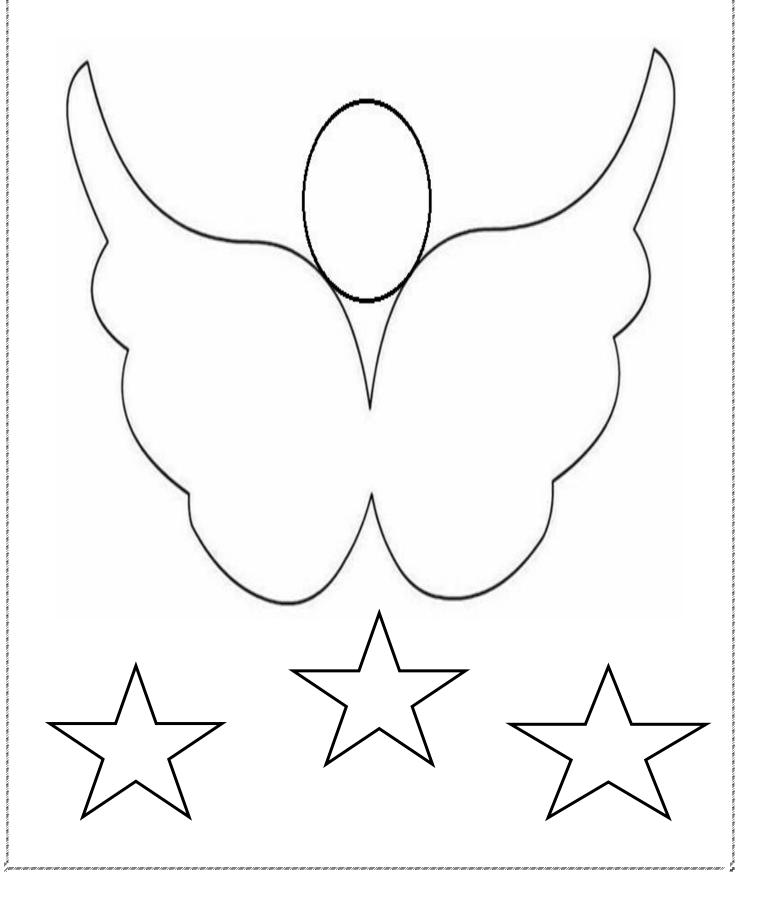
Here's what to do:

- · Ask your child to imagine a special bag that can hold their favorite treasures.
- · Help them draw /paste the picture of 3 wonderful items they would love to carry in their bag.
- · Talk with your child about each item (What is it? What color is it? What size is it?

* My First Dream Item	₩ My Second Dream Item
(Draw/paste the picture here)	(Draw/paste the picture here)
Mr. Mu Third Droom Itom	■ My Dream Bag!
* My Third Dream Item  (Draw/paste the picture here)	(Draw/paste your magical bag here and fill it with your 3 treasures!)


# Wings to Fly

Let the child paste his/her photo in the given circle and cotton on the wings.

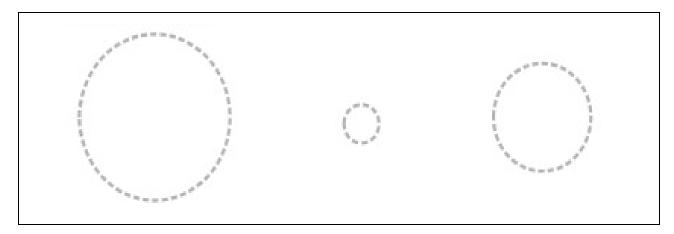


## **Future Poster**

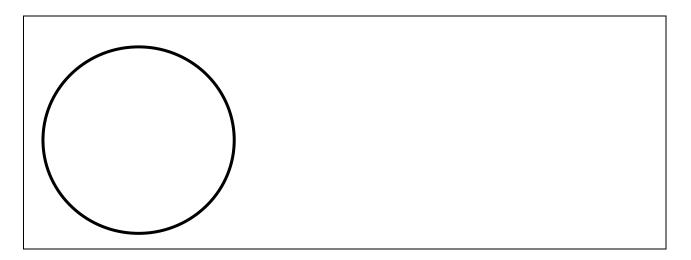
- Imagine yourself What do you want to be!
- Dress up and paste your photos in the same role.



### Trace and colour the circles.



Discuss about different objects related to circle shape and stick pictures of the same.



### Identify and circle number 1